# ARC ASSEMBLY INSTRUCTION

WOUD

WE WANTED TO CREATE A BEAUTIFUL PLACE TO HIDE YOUR MESS. ARC IS A SIMPLE TABLE WITH A HIDDEN STORAGE SPACE. BY SIMPLY ROTATING HALF OF THE CIRCULAR LID, THE EXPRESSION IS EVER CHANGEABLE. THE THREE-LEGGED CONSTRUCTION ADDS A PLAYFUL AND LIGHT TOUCH TO THE GEOMETRIC SHAPED DESIGN. BASED ON THE SIMPLE GEOMETRICS, THE TABLE CAN BE USED IN VARIOUS WAYS.

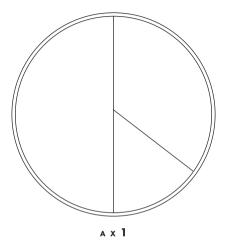
JULIE BEGTRUP AND DITTE VAD

#### THIS INSTRUCTIONS MANUAL IS VALID FOR:

ARC SIDE TABLE
ARC COFFEE TABLE

## ASSEMBLY INSTRUCTION

PLEASE GO THROUGH THE FOLLOWING
STEPS CAREFULLY. RETAIN THIS MANUAL
FOR FUTURE REFERENCE TO ENSURE THAT
YOUR NEW ITEM IS CORRECTLY ASSEMBLED
IN CASE IT SHOULD BE DISASSEMBLED OR
MOVED. WE ARE NOT RESPONSIBLE FOR
ANY FAULTS OR DAMAGES CAUSED BY
NOT FOLLOWING THESE INSTRUCTIONS
CORRECTLY.







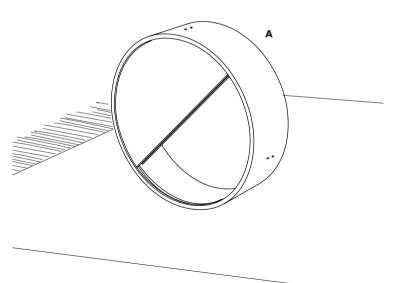
c x **6** 

#### **TOOLS NEEDED**



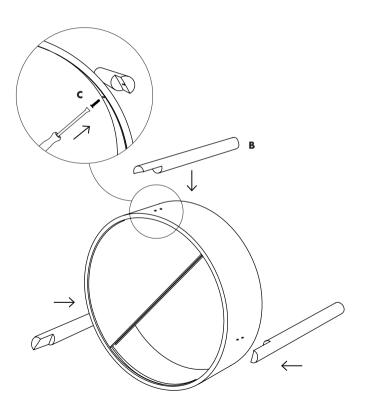
#### STEP 1

WE RECOMMEND THAT YOU PLACE THE TABLE TOP ON A CARPET



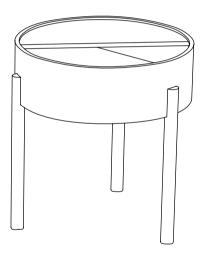
#### STEP 2

MOUNT THE SCREWS INSIDE OF THE TABLE TOP
STORAGE SPACE AND APPLY THE LEGS ON THE OUTSIDE.
IF NEEDED, ATTACH FELT GLIDES UNDER EACH LEG.



#### STEP 3

ROTATE THE UPPER LID TO OPEN OR CLOSE THE STORAGE SPACE.



### DESIGNED BY JULIE BEGTRUP AND DITTE VAD